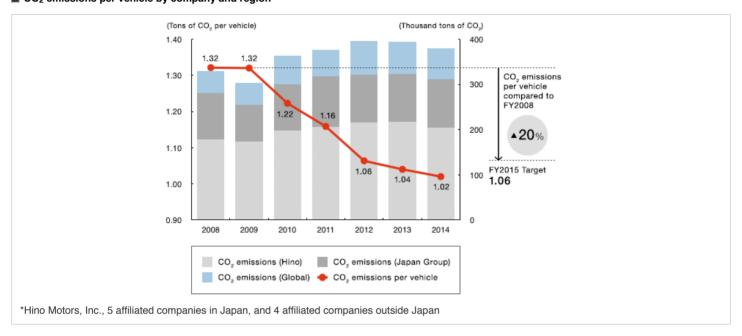
Environmental Performance

Major Environmental Performance Trends in Fiscal 2014

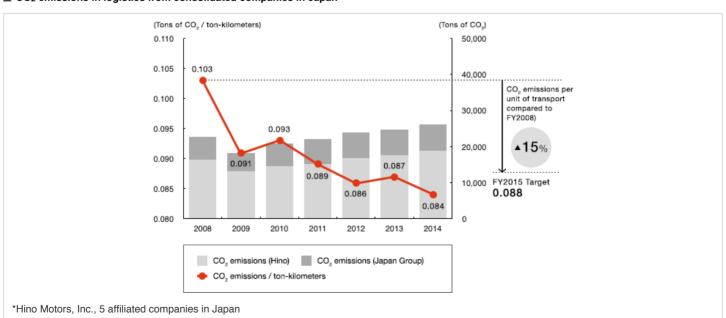
In the context of Hino Motors' environmental performance, inter-annual data as well as fiscal 2014 targets and achievements for most major items are provided as follows.

Please click here for more information on total amount trends.

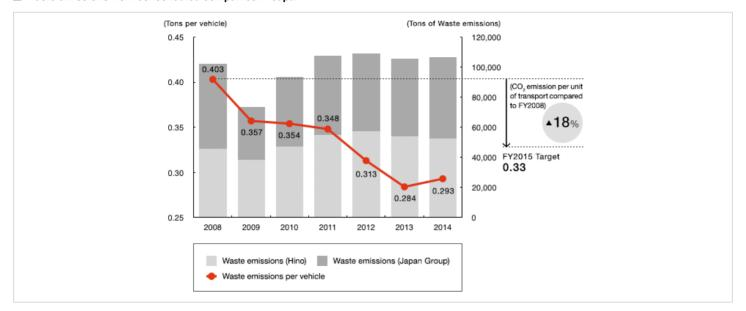
■ CO₂ emissions per vehicle by company and region*



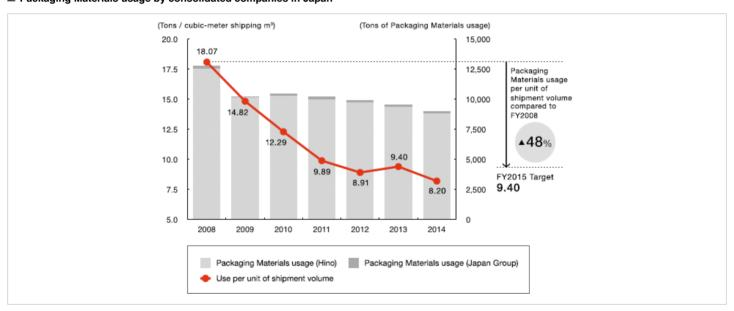
■ CO₂ emissions in logistics from consolidated companies in Japan*



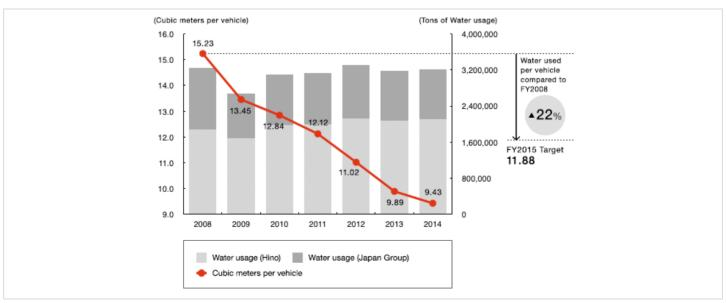
■ Waste emissions from consolidated companies in Japan*



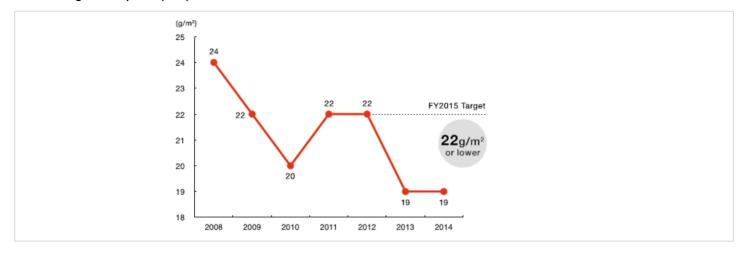
■ Packaging Materials usage by consolidated companies in Japan



■ Water usage by consolidated companies in Japan



■ Volatile organic compound (VOC) emissions from the Hino Plant and Hamura Plant



■ Measured trichloroethylene levels in underground water

(Environmental limits: 0.03 mg/l)

Location	FY2014 Level
Headquarters and the Hino Plant	ND~0.019*
Hamura Plant	ND~0.028*
Nitta Plant	ND~0.007

^{*}Ongoing purification measures and monitoring are in progress

Copyright © 2014-2015 Hino Motors, Ltd. All rights reserved